

Wurth Australia Pty Ltd Company Name:

Trading As:

ABN: 48002487096

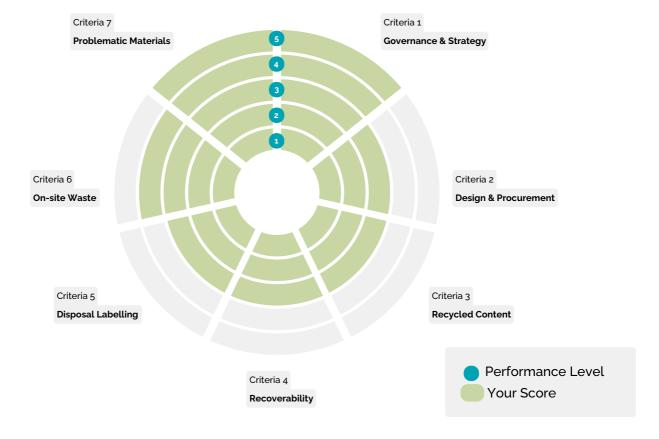
#### Overall Performance 64% - Leading

The score above and chart below indicate your organisation's overall performance in the 2025 APCO Annual Report. With your chosen reporting period of January, 2024 - December, 2024, you have achieved a Leading overall performance level.



#### Criteria Performance Levels

The chart below indicates your organisation's performance against each of the Packaging Sustainability Framework criteria in the 2025 APCO Annual Report. Each band represents a performance level with the green indicating your level of performance for each.









#### **About APCO Annual Reporting**

#### **Understanding APCO Annual Reporting performance levels:**

**Getting Started**: You are at the start of your packaging sustainability journey.

You have made some first steps on your packaging sustainability

journey.

You have taken tangible action on your packaging sustainability

journey.

You have made significant progress on your packaging

Leading:

sustainability journey.

Beyond Best Practice:

You have received the highest performance level and have made

significant progress on your packaging sustainability journey.

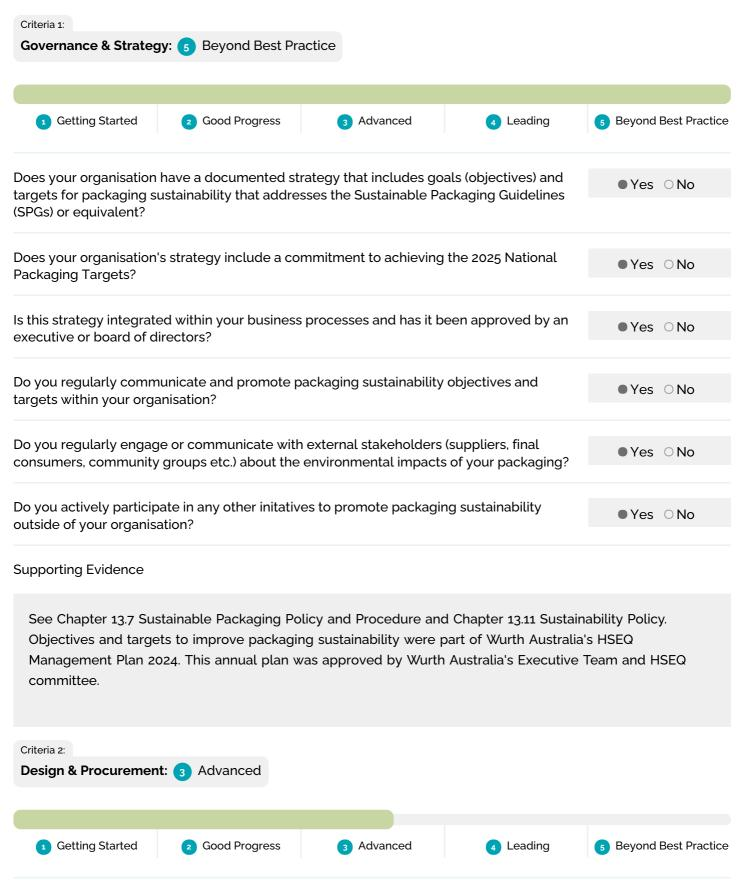
#### Packaging Sustainability Framework criteria

Criteria 1:  Governance & Strategy	This criteria considers actions to integrate packaging sustainability into business strategies.
Criteria 2:  Design & Procurement	This criteria considers actions taken to ensure that sustainability principles are considered in the design or procurement of both new and existing packaging through use of the Sustainable Packaging Guidelines (SPGs).
Criteria 3: Recycled Content	This criteria considers actions taken to increase or optimise the amount of recycled material used by your organisation.
Criteria 4: Recoverability	This criteria considers actions taken to improve the recovery of packaging at end-of-life and increase use of reusable packaging.
Criteria 5:  Disposal Labelling	This criteria considers the extent to which packaging has been labelled to help consumers determine what to do with packaging at end-of-life.
Criteria 6: On-site Waste	This criteria considers progress in increasing the amount of on-site solid waste being diverted from landfill.
Criteria 7:  Problematic Materials	This criteria considers the extent to which organisations are actively phasing out problematic and unnecessary single-use plastic packaging and preventing/reducing litter.



#### **APCO Annual Report Criteria Performance & Responses**

Provided below are your organisation's responses to the questions within the APCO Annual Report as well as a performance level for each criteria.







# **APCO Performance Summary**

Page 4/14

How many of your 20869 SKUs have had their packaging reviewed against the Sustainable Packaging Guidelines (or equivalent) in the last 5 years?	9488				
Please indicate the accuracy of this response.	Medium				
Do you require your suppliers to use the Sustainable Packaging Guidelines (SPGs) or equivalent for your packaging?	○Yes •No ○N/A				
Please tell us about any positive outcomes from your packaging reviews.					
By conducting packaging reviews we can be sure that any new product introduced to o the best possible packaging supporting our sustainability strategy.	ur range will have				
Do you believe applying the SPGs delivers business value to your organisation?	○ Yes • No				
Which of the following Sustainable Packaging Principles have been considered in reviews of your organisation's packaging against the Sustainable Packaging Guidelines (SPGs)?					
Design for recovery	● Yes ○ No				
Optimise material efficiency	●Yes ○No				
Design to reduce product waste	●Yes ○No				
Eliminate hazardous materials	● Yes ○ No				
Use of renewable materials	●Yes ○No				
Use recycled materials	●Yes ○No				
Design to minimise litter	●Yes ○No				
Design for transport efficiency	●Yes ○No				
Design for accessibility	● Yes ○ No				
Provide consumer information on environmental sustainability					
How many of the 20869 SKUs have packaging that has been optimised for material efficiency in the last 5 years?	6317				





## **APCO Performance Summary**

Page 5/14

Please indicate the accuracy of this response.

Medium

If yes, please tell us about any material savings you have made.

By removing the viewing window from our ORSY boxes in 2021, we have been able save approx. 1 tonne of plastics

#### **Supporting Evidence**

Product Management department KPI 2023/4

Criteria 3:

Recycled Content: 3 Advanced

Getting Started

Advanced

Do you have a policy or procedure to buy products and/or packaging made from recycled materials?

Good Progress

■ Yes ○ No

Beyond Best Practice

4 Leading

Which of the following products that you either purchase or sell contain recycled materials?

- Primary packaging that you use to sell your products
- Secondary packaging that you use to sell your products
- Tertiary Packaging that you use to sell your packaging
- Your products
- Other items which you purchase (e.g. office stationary & supplies, building materials such a bollards etc.)
- 0 None of the above

How many 20869 SKUs has at least some packaging that is made from recycled material?

11558



## **APCO Performance Summary**

Page 6/14

Please indicate the accuracy of this response. Medium If you do not currently use recycled materials in any of your packaging, please indicate why: 0 Cannot find a supplier who provides recycled materials 0 We cannot use recycled materials in contact with our product 0 Cost is prohibitive Other (please specify) Please specify Not applicable 0 None of the above Supporting Evidence New product induction matrix/form including sustainability packaging assessment (product department). Criteria 4: Recoverability: 3 Advanced Getting Started Good Progress 3 Advanced Leading Beyond Best Practice How many of your 20869 SKUs have all packaging components that are recoverable (i.e. 11558 recyclable or compostable) at end-of-life? Please indicate the accuracy of this response. Medium How many of your 20869 SKUs have separable components with mixed recoverability at 422 end-of-life? (e.g. a jar that is recyclable with a lid that is not recyclable)





# **APCO Performance Summary**

Page 7/14

Please indicate the accuracy of this response.  Med				
	many of your 20869 SKUs have been assessed in the Packaging Recyclability uation Portal (PREP)?	526		
If yo	u use compostable packaging, please indicate the type(s) of compostable certification (i	f any):		
0	Certified home compostable (AS5810)?			
0	Certified industrial compostable (AS4736)?			
0	Certified compostable to another certification (i.e. not AS5810 or AS4736)?			
0	Compostable (not certified)?			
	None of the above			
	many of your 20869 SKUs are not recoverable at end-of-life and must go to landfill? not recyclable or compostable)	8889		
Have	e you investigated if there are any opportunities to use reusable packaging?	●Yes ○No		
-	s, how many of your 20869 SKUs have packaging for which all components are able?	11558		
Plea	se give an indication on the accuracy of this response.	Medium		
	ch of the following reusable business to business items did your organisation utilise duri	ng the previous 12		
	Pallets			
0	Crates			
0	Drums			
0	Intermediate Bulk Containers (IBCs)			
0	Other (please specify)			
Plea	se specify			
0	None of the above			





# **APCO Performance Summary**

Page 8/14

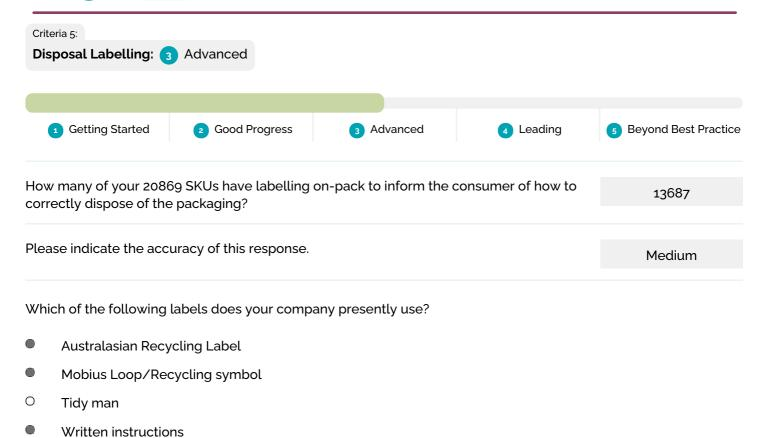
Internally (between your organisation's sites & facilities)?  Externally (with other organisations such as suppliers or customers)?					
Palle	ets		Internal		External
Crate	es	0	Internal	0	External
Drun	ns	0	Internal	0	External External
Inter	mediate Bulk Containers (IBCs)	0	Internal	0	
Othe	r (specified above)	0	Internal	0	External
	s your organisation participate in any of the following ems for your packaging?	clos	ed-loop reco	very	programs/alternative collection
0	Big Bag Recovery				
0	Terracycle				
0	Container Deposit Scheme (CDS)				
0	DrumMUSTER				
0	Other (please specify)				
Plea	se specify				
	N/A (All our packaging is recovered through mainst	rean	n recovery sy	sten	ns)
0	None of the above				
Supp	porting Evidence				
Ne	ew product induction matrix/form including sustaina	abilit	y packaging a	asse	ssment (product department).





## **APCO Performance Summary**

Page 9/14



Please specify

Other (please specify)

0

0 None of the above

**Supporting Evidence** 

New product induction matrix/form including sustainability packaging assessment (product department).



Page 10/14

	9				
	eria 6: I-site Waste: 4 Le	eading			
O.I.	i site waste.	danig			
	Getting Started	2 Good Progress	3 Advanced	4 Leading	5 Beyond Best Practice
Tick	which of the follow	ring packaging materials	you have on-site recy	vcling programs for:	
•	Paper/cardboard				
0	Soft plastics				
0	Rigid plastics				
0	Timber				
0	Textiles				
0	Glass				
0	Metals				
0	Other (please spe	cify)			
Plea	ase specify				

- 0 All materials have recycling programs
- 0 None of the above

Over the reporting period, how much of the waste your organisation generated on-site was diverted from landfill (was recycled, composted, reused or sent for energy recovery)?

73%

Please indicate the accuracy of this response.

High

Which of the following facilities are included in the above waste data?

- Offices
- Warehouses
- 0 Stores



0	Manufacturing Facilities
0	Other (please specify)
Plea	ase specify
0	None of the above
Sup	pporting Evidence
V	Vaste reports are available from waste providers such as Cleanaway.
Crit	teria 7:
Pro	oblematic Materials: 5 Beyond Best Practice
	1 Getting Started 2 Good Progress 3 Advanced 4 Leading 5 Beyond Best Practice
Ove	er the reporting period, which of the following activities did you undertake to help reduce the impact of litter?  Conduct regular clean ups

- 0 Participate in Business Clean Up Day
- 0 Sponsor a clean up day
- Undertook a litter education campaign
- Other (please specify)

#### Please specify

Participate in the Tree Planting Day. Setup the 10c Cans Deposit Scheme bins at the Dandenong Head Office and warehouse. All collected cans were donated to charity, helping both the environment and our community."

0 None of the above



Please indicate which of the following problematic, unnecessary and single-use plastic packaging formats or materials your organisation has used over the last five years.

- O Lightweight plastic shopping bags
- O Fragmentable (e.g. oxo-degradable) plastics
- O Expanded polystyrene (EPS) packaging for food and beverage service or retail fresh produce
- O EPS loose fill packaging
- O Moulded EPS packaging for white/brown goods or electronics
- O Rigid polyvinyl chloride (PVC) packaging
- O Rigid polystyrene (PS) packaging
- Opaque polyethylene terephthalate (PET) bottles
- O Rigid plastic packaging with carbon black
- None of the above

Please indicate which of the following problematic, unnecessary or single-use plastic packaging formats or materials your organisation is actively working to phase out?

- O Lightweight plastic shopping bags
- O Fragmentable (e.g. oxo-degradable) plastics
- O Expanded polystyrene (EPS) packaging for food and beverage service or retail fresh produce
- O EPS loose fill packaging
- O Moulded EPS packaging for white/brown goods or electronics
- O Rigid polyvinyl chloride (PVC) packaging
- O Rigid polystyrene (PS) packaging
- Opaque polyethylene terephthalate (PET) bottles
- O Rigid plastic packaging with carbon black
- O None of the above

Have you successfully phased out any of the above packaging formats or materials in the last 5 years?

- O Lightweight plastic shopping bags
- O Fragmentable (e.g. oxo-degradable) plastics
- O Expanded polystyrene (EPS) packaging for food and beverage service or retail fresh produce
- O EPS loose fill packaging
- O Moulded EPS packaging for white/brown goods or electronics
- O Rigid polyvinyl chloride (PVC) packaging
- O Rigid polystyrene (PS) packaging





# **APCO Performance Summary**

Page 13/14

0	Opaque polyethylene terephthalate (PET) bottles
0	Rigid plastic packaging with carbon black
0	None of the above
Sup	porting Evidence
	Additional Information
•	No additional information
Plea	ase use the space below to provide your feedback on your experience with this Annual Report
	cribe initiatives, processes or practices that you have implemented during your chosen reporting period that e improved packaging sustainability
Des	cribe any opportunities or constraints that affected performance within your chosen reporting period





Page 14/14

Please use the space below to provide examples or case studies of exemplary packaging sustainability conducted by your organisation. The information provided in the boxes may be used directly in your public facing Annual Report and Action Plan. Submitted case studies might be used by APCO in the future to support other Members in achieving packaging sustainability.

